

HOOVER CITY

SCHOOL SYSTEM SNAPSHOT: 2020 EDITION* 2810 Metropolitan Way | Hoover, AL 35243 | (205) 439-1000

Superintendent Board Members Dr. Kathy Murphy

Craig P. Kelley, Deanna Bamman, Kermit Kendrick, Amy Mudano, Amy Tosney

By the Numbers

	Schools ¹	17
¥ī	Students/ADM ²	13,97
×	Free & Reduced Lunch	21%
	Community Eligibility Program	13%
	Number of Route Buses ³	130
-	State-Funded Buses ⁴	48%
	Students Bused	7,692
Å	Full-Time Employees	1,830
-11	Teachers	989
	Principals/ Assistant Principals	44
	Counselors	34
	Librarians	17
	Other Certified Employees	48
	Support Personnel	698

¹ Schools with enrollment, including Alternative and Career Technical Education



\$12,221,178

Cost of One Month's Operation 5

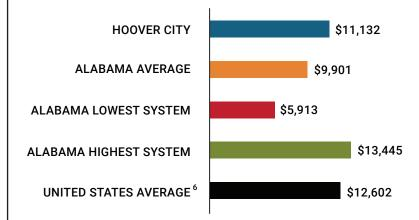


8.40

Number of Months Reserve Balance

Compare Your School System

Total Per-Pupil Expenditures (PPE)



Hoover City

Per Pupil Expenditures

Federal PPE Rank 130
State PPE Rank 111
Local PPE Rank 4



Per Pupil Expenditures among 137 systems

OVERALL SYSTEM RANK 20

 $^{^{\}rm 2}$ Average Daily Membership

³ Data collected in FY16 and used for FY18 funding

 $^{^{\}rm 4}$ Percent of school system bus fleet renewal eligible for state funding

 $^{^{\}rm 5}$ Calculation excludes Transportation Fleet Renewal and Public School Fund Capital Outlay

 $^{^{\}rm 6}$ 2017-2018 NEA Rankings of the States

School System Revenue

How was your school system funded?¹

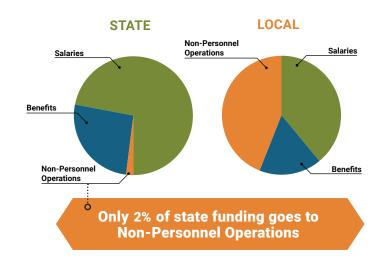


School System Spending

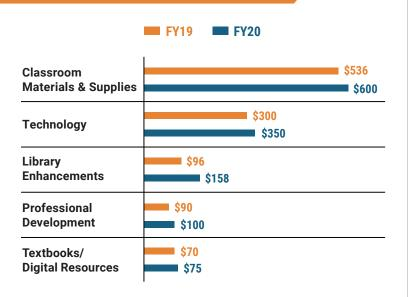
How did your school system spend state & local dollars?¹

	STATE SPENDING ^{2,3}	LOCAL SPENDING ²
Salaries	\$60,848,597	\$23,943,413
Benefits	\$22,463,912	\$10,292,120
Non-Personnel Operations	\$1,752,053	\$27,286,726
TOTAL	\$85,064,662	\$61,522,259
1		

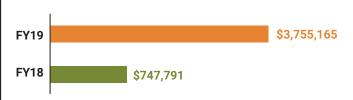
¹Revenues and expenditures may contain nominal variances



Instructional Support



Educational Advancement & Technology Fund



⁴These one-time supplemental funds may be used for repairs and deferred maintenance, classroom instructional supplies, insurance for facilities, transportation, technology and school safety measures.

System Debt

TOTAL DEBT 5 DEBT PER STUDENT \$175,958,153 \$12,595

⁵The debt totals in system audit reports may differ due to audit adjustments



Sally Smith, J.D. *Executive Director*

Lissa Tucker, J.D.Director of Government Relations

43 South Jackson Street Montgomery, Alabama 36104

² Does not include debt service or capital outlay

³ Includes 10-mill match